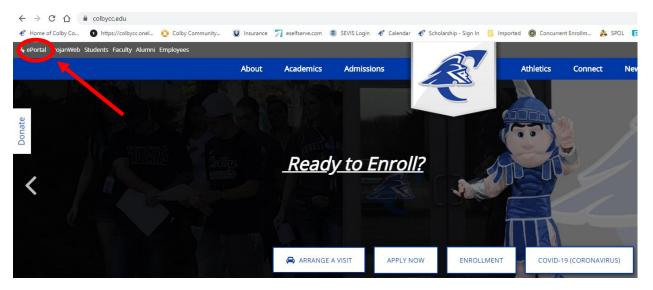


## **Applying for Scholarships:**

## **AwardSpring**

The purpose of this guide is to walk you through the process of applying for CCC scholarships using the AwardSpring platform.

## 1. Access and log into your ePortal student account



Log into your Trojans account Using the information sent in your welcome email.

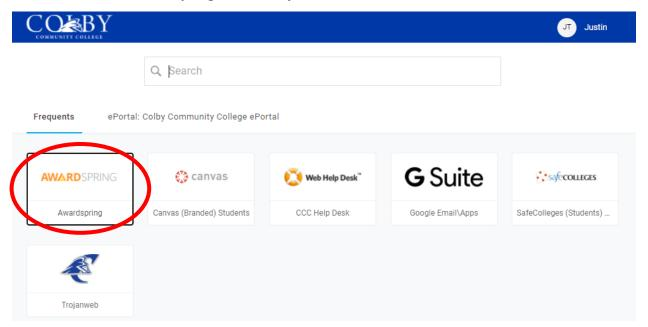
i.e., Mary Smith

Username: 000123456 Password: ms2020

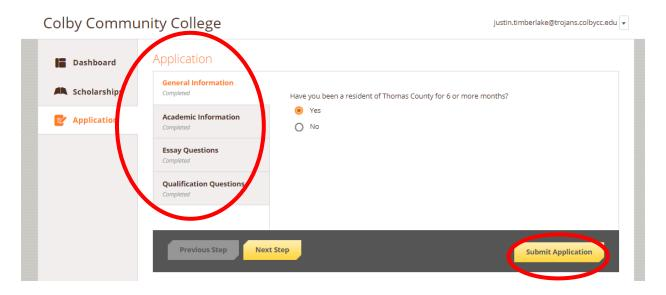




2. Select the AwardSpring Icon from your ePortal Dashboard

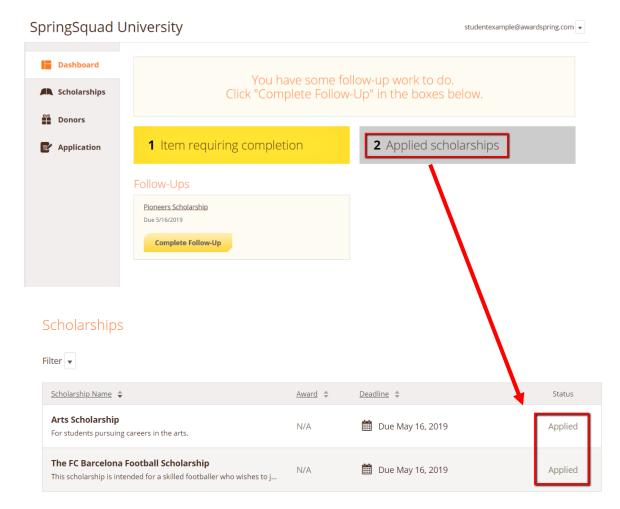


3. Complete All steps of the General Application and Submit Application

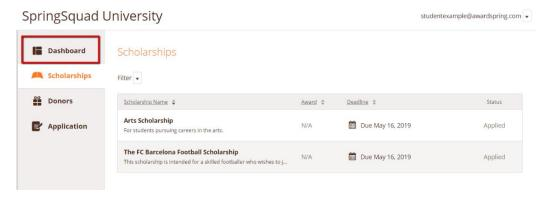




4. You will be directed back to your Dashboard where you will see the number of scholarships to which you have been automatically applied. Click in the gray Applied scholarships box to view the full list of applied scholarships.



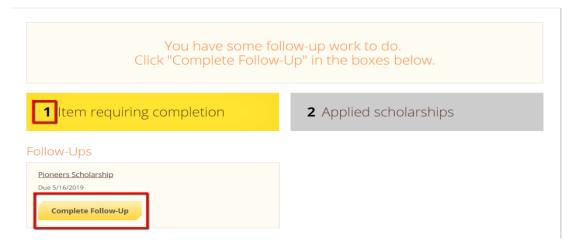
5. Click Dashboard to return to your Dashboard to view additional information or take further action.





6. Complete any requirements for scholarships needing additional information.

You may be eligible for additional scholarships that require additional information. The Dashboard will prompt you to provide this. In this example, the applicant qualifies for the Pioneers scholarship but additional follow-up information is required to apply for them. The applicant needs to click the Complete Follow-Up button to provide the required responses and/or documentation.



## 7. That's it! You are all set!

